



NISR website

www.statistics.gov.rw

Devinfo Rwanda

http://www.devinfo.statistics.gov.rw/di7web/libraries/aspx/Home.aspx





Devinfo Rwanda

How to use DevInfo on NISR website?





Devinfo Rwanda

Definitions:

DevInfo is a powerful database system for monitoring human development. It is a tool for organizing, storing and presenting indicators and their data in a uniform way at the country, district and sector levels.

DevInfo has features that produce tables, graphs and maps for inclusion in reports, presentations and advocacy materials.

The software supports both standard indicators and user-defined indicators. DevInfo is compliant with international statistical standards to support open access and widespread data exchange and operates both as a desktop application as well as on the web, so it can be accessed and used from anywhere.





Devinfo Rwanda **How to use DevInfo on NISR**

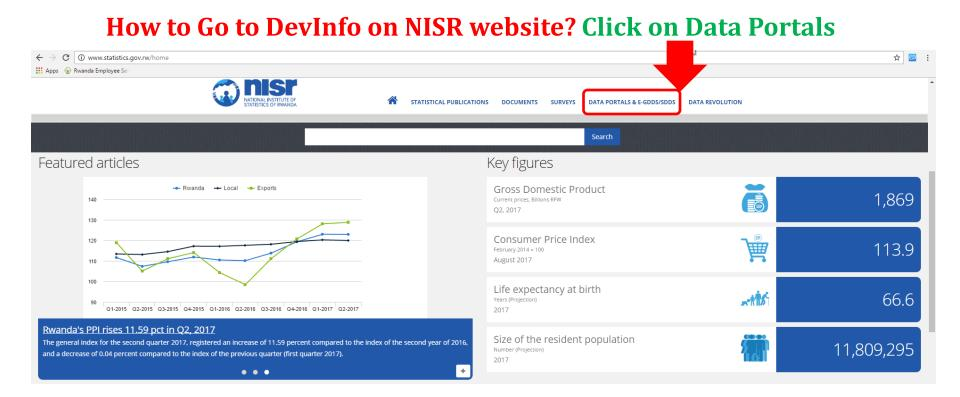
website?

NISR website

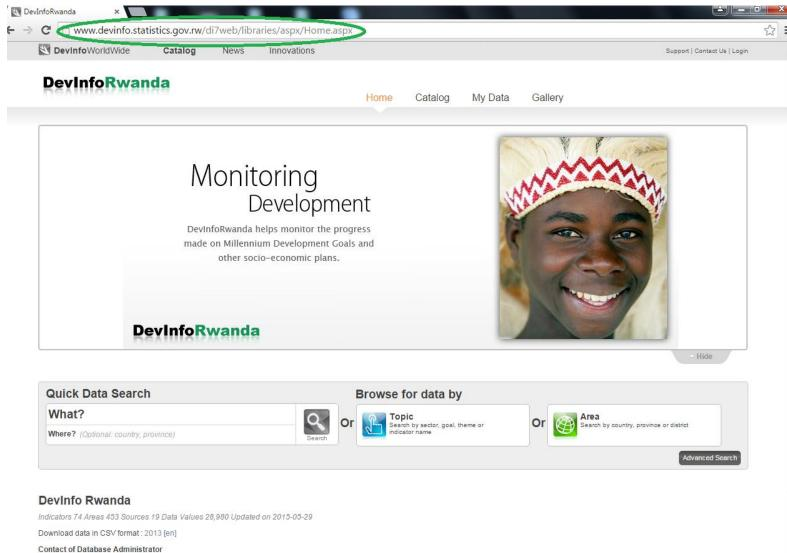
How to get data sets on NISR website?

Through NADA (National Data Archiving)

NADA is a web-based cataloging system that serves as a portal for researchers to browse, search, compare, apply for access, and download relevant census or survey information.



.....or Step 1: Put the link: <u>www.devinfo.statistics.gov.rw</u>

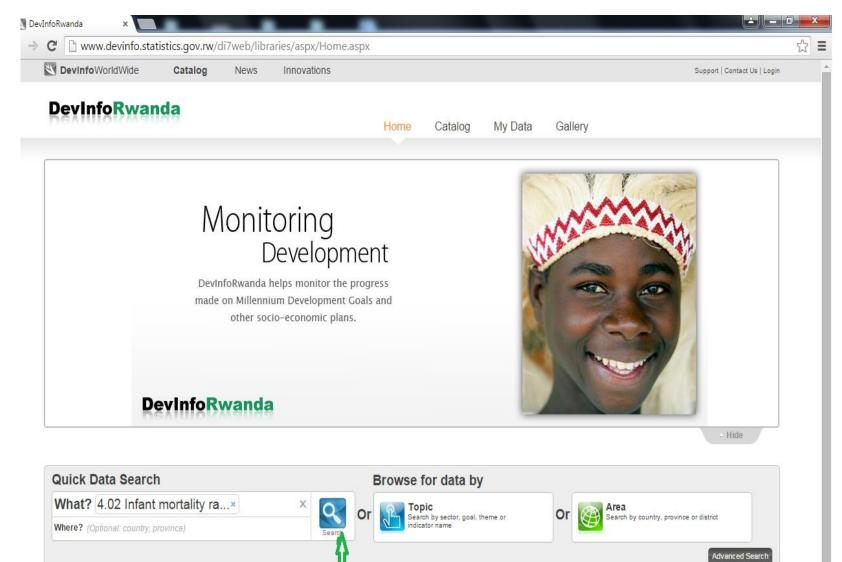


Name Ruben Muhayiteto Institution National Institute of Statistics of Rwanda Email ruben.muhayiteto@statistics.gov.rw

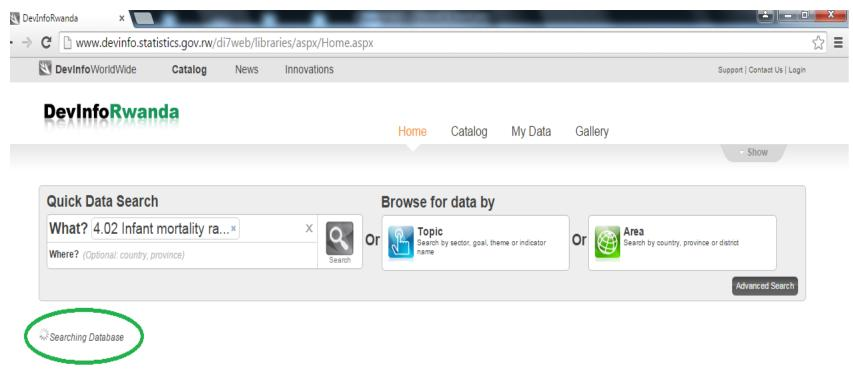
Step 2: Search for indicator

DevInfoRwanda Home Catalog My Data Gallery Monitoring Development DevInfoRwanda helps monitor the progress made on Millennium Development Goals and other socio-economic plans. **DevInfoRwanda** Hide Quick Data Search Browse for data by What? Infa 0 Topic Or Area country, province or district Where? (0 4.02 Infant mortality rate (IMR) Advanced Search

Step 3: Click on 'search'



Step 3: Please wait. DevInfo is Searching....



Devinfo Rwanda

Indicators 74 Areas 453 Sources 19 Data Values 28,980 Updated on 2015-05-29

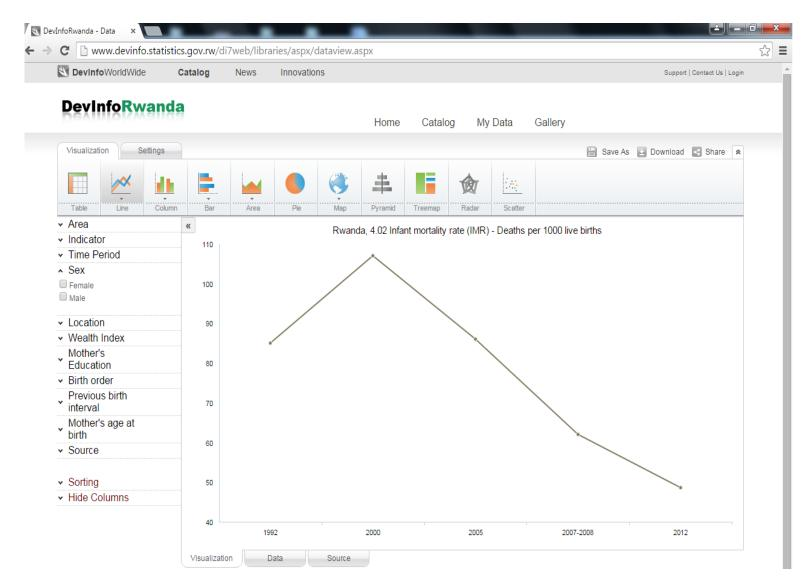
Demolecul deterio dovremente porto real

Step 4: Visualize....

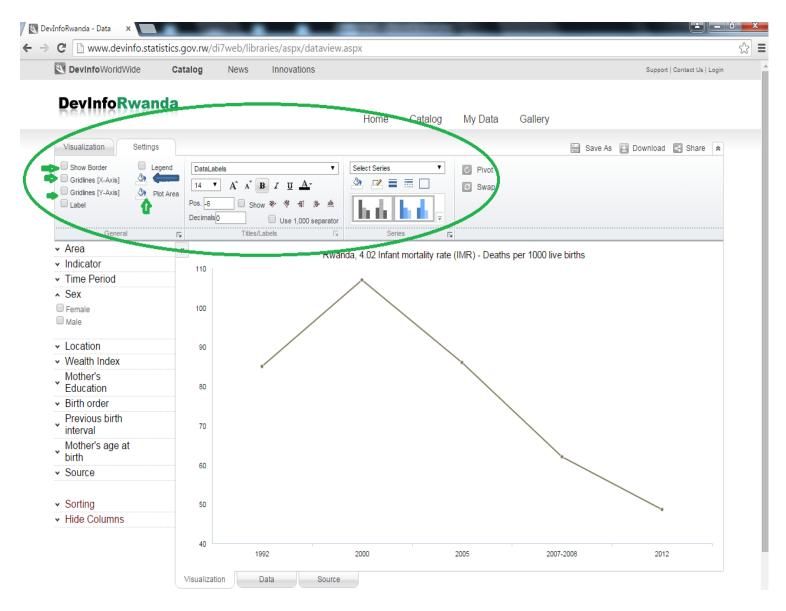
	istresigo in ti/c		aries/aspx/Home.a:	эрх				
Devinfo WorldWide	Catalog	News	Innovations					Support Contact Us Login
DevInfoRwar	da			Home	Catalog	My Data	Gallery	
				Tionio	outulog	ing Data	Guildry	- Show
Quick Data Search	1			Browse	for data by	,		
What? 4.02 Infant	mortality ra	×	× Q		Dic		Or Search by country	
Where? (Optional: country, p	rovince)		Search		ch by sector, goal, t ator name	neme or	Or Search by country	y, province or district
								Advanced Search
Results : 1 💽 Add	all to cart 🛛 🔤	Click here t	search through multiple	databases				
Africa - Level 2 - 4.02 li								
🕀 Africa - Level 2 🖪 Add to	cal 🖉 Visualiz	e < Share	7 Dimensions 79 data valu	ues				
	វ							

Indicators 74 Areas 453 Sources 19 Data Values 28,980 Updated on 2015-05-29

Step 4: Visualize....



Step 5: Customize the settings



Step 5: Customize the settings

V DevInfoWorldWide	Catalog N	ews Innovations					Support Contact Us Lo	gin
DevInfoRwand	a		Home	Catalog	My Data	Gallery		
Visualization Settings						E s	ave As 🔛 Download 🖪 Share 🗌	*
Show Border Legend Gridlines [X-Axis] Archart Gridlines [Y-Axis] Plot A	14 7 4	Ă BI <u>U</u> AT	▼ Select Series	▼ 	PivotSwap			
Cabel General	Pos6 Decimals0	Show & -1 IB- Use 1,000 sep Titles/Labels	arator	es T				
 ✓ Area 	154 •••				1	ner 1000 live high-		-
 Indicator 	110		Rwanda, 4.02 Infant 107	t mortality rate	(IMR) - Deaths	per 1000 live births		
Time Period Sex								
Female	100							
✓ Location	90							
 Wealth Index 		85			86			
 Mother's Education 	80							
 Birth order 								
 Previous birth interval 	70							
 Mother's age at birth 						62		
✓ Source	60 							
 ✓ Sorting 	50						48.6	
 Hide Columns 								
	40	1992	2000		2005	2007-2008	2012	

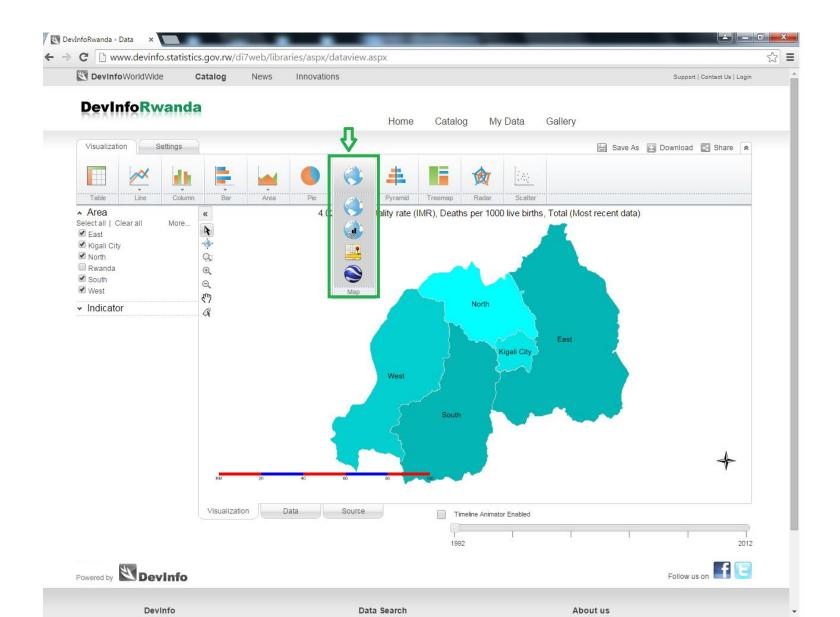
Step 5: Customize the settings Change visualization types

VorldWide DevInfoWorldWide	Catalog	News	Innovatio	ns								Supp	ort Contact U	ls Login
DevInfoRwand	а				Home	Catal	og M	y Data	Galler	v				
Visualization Settings	₽									i i i i i i i i i i i i i i i i i i i	ave As 📔	Downloa	d 🛃 Shai	re 🚖
	.	¥.		Ŷ	#		肏	(4) (4)	-			-		
Table Line Column		Area	Pie	Мар	Pyramid	Treemap	Radar	Scatte	er					
 ✓ Area ✓ Indicator 	*			Rwand	da, 4.02 Inf	ant mortality	/ rate (IMF	t) - Death	s per 1000	live births				
Time Period Sex Female Male										85				
 ✓ Location 											2000 : Total		107	
 Wealth Index Mother's Education 														
 Birth order Previous birth interval 	2005									86	i			
 Mother's age at birth Source 	2007-2008							62						
SortingHide Columns						4	48.6							
						40 5	50	50	70	80				

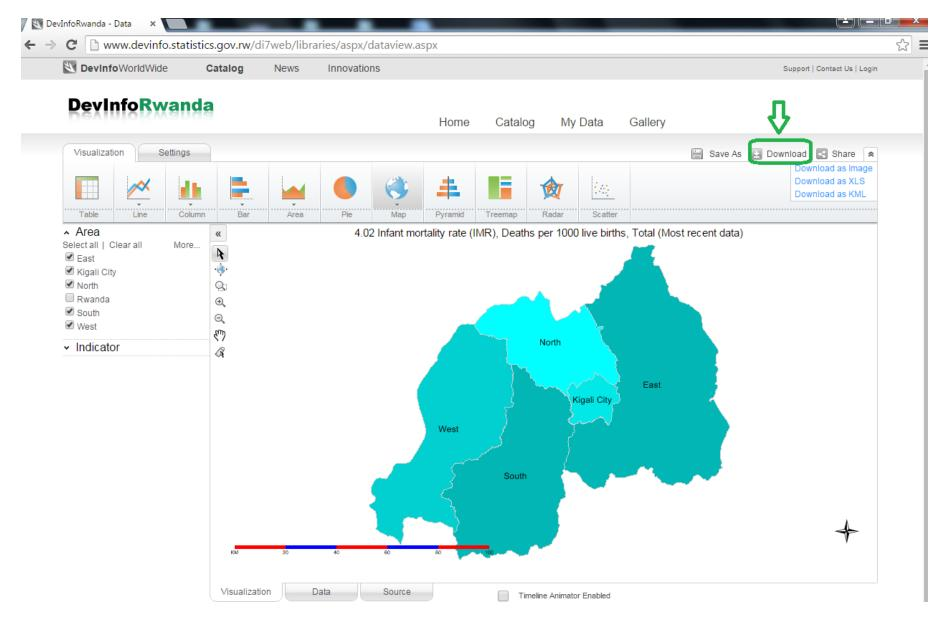
Step 5: Customize the settings Change visualization types...

DevInfoWorldWide	Catalog	News	Innovations				Sugar	
Devinto wond wide	Catalog	INEWS	mnovauons				Suppo	rt Contact Us Login
DevInfoRwan	da			Home Catal	og My Data	Gallery		
Visualization Settings	- V					E s	ave As 🔛 Download	Share 🚖
Table Line Co	lumn Bar	Area	Pie Map	Pyramid Treemap	Radar Scatter			
✓ Area	«		Rwar	ida, 4.02 Infant mortality	rate (IMR) - Deaths	per 1000 live births		
Indicator Time Period Select all Clear all			106	aa,				Total Female Male
 Most recent data 1992 2000 2005 	100	86	2007-20	08: 83				
 ✓ 2007-2008 ✓ 2010 ✓ 2012 	80		Male	71		67		
✓ Sex	60			62				
 Location Wealth Index 					55	48.	53.3 6 43.7	
 Mother's Education 	40							
✓ Birth order								
Previous birth interval	20							
Mother's age at birth								
 Source 	0		005	2007-2008	2010		2012	•

Step 6: Visualize the maps



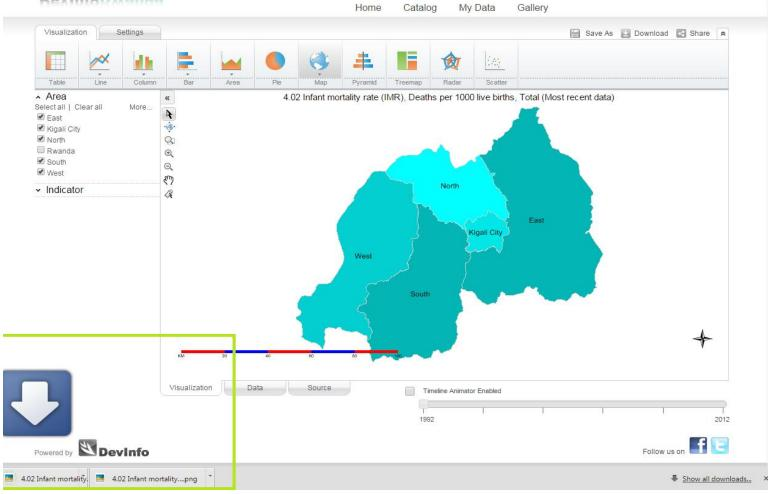
Step 7: Download



Step 7: Download....

C 🗋 www.devinfo.st	atistics.gov.rw/	i7web/libraries/aspx/dataview.aspx	
DevInfoWorldWide	Catalog	News Innovations	Support Contact Us Login

DevInfoRwanda



Step 8: Share...

Area	ie M	lap	Pyramid	Treemap	Radar	Scatter	
a				-11 t.d			
Email to(use	comma to se	eparate r	nuitipie ema	all Ids)			Email
						1.	
Share on Twi	itter						
You should ch	eck this d	out! -	DevInfo				Tweet
Share on Fac	eck this (out! -	DevInfo			1	Wall Post
<iframe< td=""><td></td><th></th><th></th><th></th><th></th><td>÷</td><td></td></iframe<>						÷	
<pre>src="http://w src="http://w</pre>			istics.go		b/stock/sł	hared/m	
Page URL	1.6			117 h (h		(
http://www.de 8cea-e845-49f				ai/web/sto	ск/snared/	/map/ease	

Thank you